Mukilteo's Bond Cost Ad Explained

Part of the 2020 Bond Report From The School Data Project www.SchoolDataProject.com 8/14/2020

Table of Contents

Summary	1
Bond cost to taxpayers as represented by the school district	
Bond cost to taxpayers as calculated by the authors	
School tax rates	
School taxes for the example homeowner	

Summary

The Mukilteo SD used a unique (out of the 21 districts with 2020 bonds) bond cost formula in their advertisement.

- They calculated an acceleration of total school rates over 2 years.
- First, they calculated the difference of total rates from 2019 to 2020.
- Then they calculated the difference of total rates from 2020 to 2021.
- Then they took the difference between those 2 differences.

Problems with Mukilteo's advertisement:

- Calculating an acceleration of rates over 2 years has no meaning for the cost of a 22 year bond.
- The acceleration in tax rates actually has the units of dollars per assessed value in thousands of dollars per year per year.
- Once Mukilteo calculated this acceleration term, they then used the wrong units and multiplied this factor by the example home's assessed value of \$500,00 to then obtain \$47.

Bond cost to taxpayers as represented by the school district



Fig 1

Bond cost to taxpayers as calculated by the authors

Projected School Tax Collection for the 2020 Bond Taxes
On a Mukilteo SD Home with an AV of \$500,000 as of 2020
Total = \$7,538

Ave Per Year = \$343 for 22 years

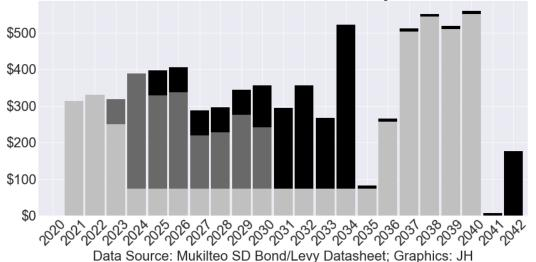
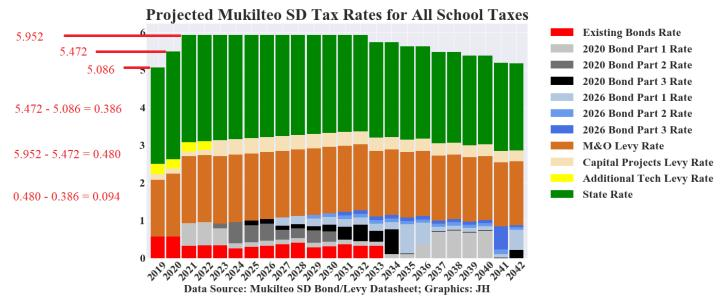


Fig 2

2020 Bond Part 1 2020 Bond Part 2

2020 Bond Part 3

School tax rates



 $${\rm Fig}\,3$$ School taxes for the example homeowner

Projected School Tax Collection for All School Taxes On a Mukilteo Home with an AV of \$500,000 as of 2020

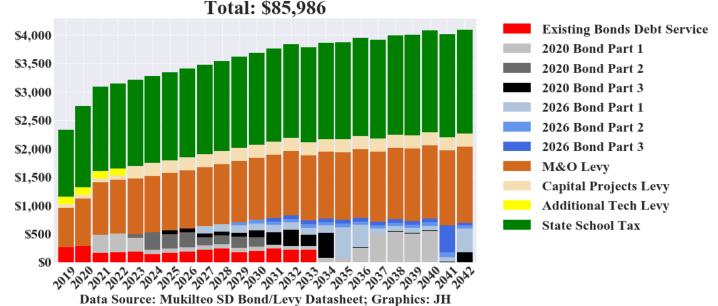


Fig 4